SPECIFICATIONS

FIS GAS SENSOR SB-43A-00

for REFRIGERANT DETECTION

The SB-43A is a tin dioxide semiconductor gas sensor which has a high sensitivity to various freons with improved cross sensitivity to other gases. This model is suitable for R32, R410A, R407C, HFO1234yf and other new refrigerant gases. A significant feature of low power consumption design (120 mW) is advantageous for portable devices.

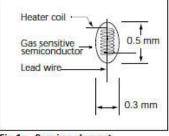


Fig 1a. Sensing element

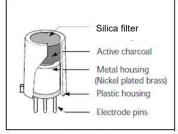


Fig 1b. Configuration

Structure

Gas sensitive semiconductor material is a mini bead type and a heater coil and electrode wire are embedded in the element. The sensing element is installed in the metal housing which uses double stainless-steel mesh (100 mesh) in the path of gas flow. This sensor has silicon poison proof silica filter.

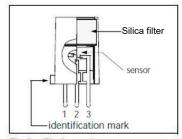


Fig 1c. Pin Layout

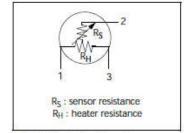


Fig 1d. Equivalent circuit

Operating conditions

Fig 2 shows the standard operating circuit for this model. The change of the sensor resistance (Rs) is obtained as the change of the output voltage across the fixed or variable resistor (RL). In order to obtain the best performance and specified characteristics, the values of the heater voltage (VH) circuit voltage

(VC) and load resistance (RL) must be within the range of values given in the standard operating conditions shown in the Specification table on the next page.

Sensitivity characteristics

Fig 3 shows the sensitivity characteristics curves of the SB-43A (typical data). Sensitivity characteristics of our gas sensors are expressed by the relationship between the sensor resistance and gas concentration. The sensor resistance decreases with an increase of gas concentration based on a logarithmic function.

The sensitivity characteristics of the SB-43A is specified by the following parameters.

- Sensor resistance level: at 3000 ppm of R410A
- Sensor resistance change ratio: between R410A 3000ppm and 6000 ppm
- Sensitivity of R410A: the sensor resistance ratio of between in air and at R410A 3000ppm

See the specification table on the next page for further details.

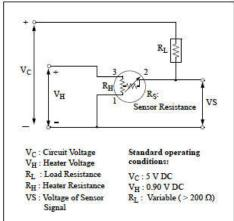
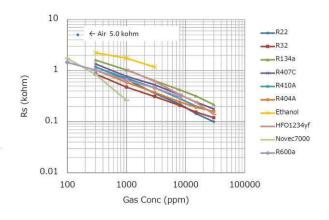
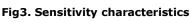


Fig 2. Standard circuit









Specifications: SB-43A-00

A. Standard Operating conditions

Symbol	Parameter	Specification	Conditions etc.
VH	Heater voltage	0.9 V ± 0.05 V	AC, DC or pulse
VC	Circuit voltage	Less than 5 V	DC: Pin2 (+) - Pin 1 (-)
RL	Load resistance	Variable (> 200 Ω)	P _S < 10 mW
RH	Heater resistance	$2.8~\Omega~\pm~0.2~\Omega$	at room temperature
IH	Heater current	130 mA (Typical value)	IH = VH / RH
PH	Heater power consumption	120 mW (Typical value)	PH = VH ² / RH
PS	Power dissipation of sensing element	Less than 10mW	$P_{S} = \frac{(VC-VRL)^2}{R}$

B. Environmental conditions

Symbol	Parameter	Specification	Conditions etc.
Tao	Operating temperature	-10 °C to 50 °C	
Tas	Storage temp	-20 °C to 60 °C	
RH	Relative humidity	Less than 95%RH (Do not condense into dew)	
(O ₂)	Oxygen concentration	21% ± 1%	Absolute minimum level: more than 18%.
		The sensitivity characteristics are influenced by the variation in oxygen concentration. Please consult us for details.	
Others		Exposure to solvents and/or silicone compounds must be avoided. Sensitivity characteristics may be affected.	

C. Sensitivity characteristics

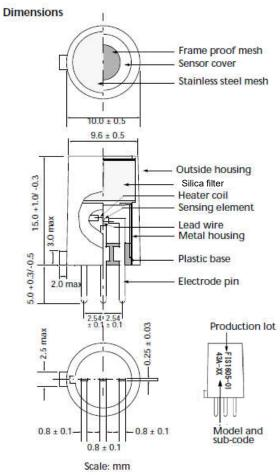
Model	SB-43A-00		
Symbol	Parameter	Specification	Conditions etc.
Rs	Sensor resistance	$0.3k \sim 3.0k\Omega$	at 3000 ppm of R410A
β	Sensitivity	0.4 ~ 0.7	Rs (at R410A 6000 ppm) Rs (at R410A 3000 ppm)
Sensitivity of R410A		more than 5	R _S (in air) R _S (at R410A 3000 ppm)
Standard Test Conditions:		Temp: 20 °C ± 2 Humidity:65% ± (in clean air) Pre-heating time	

D. Mechanical characteristics

Please contact

Items	Conditions	Specifications
Vibration	Frequency: 5 -500 Hz Acceleration: 1.3G Sweep Time: 40min.	Should satisfy the specifications shown in the
Drop	Height: 60 cm Number of impacts:3 times	C.sensitivity characteristics after test

Dimensions



Weight: 1.1g

E. Parts and Materials

E. Full Guild Flutchuis				
No.	Parts	Materials		
1	Silica filter	Silica		
2	Frame proof mesh	SUS 316 (100 mesh, double)		
3	Sensing element	Tin dioxide		
4	Heater coil / Lead wire	Platinum		
5	Metal housing	Nickel plated brass		
6	Plastic base	PBT (GF30%)		
7	Outside housing	Nylon 6 (UL94 V-0)		
8	Electrode pin	Iron-nickel alloy		

JUNE, 2019

Nissha FIS, Inc. 2-4-28, Tagawa Yodogawa, Osaka 532-0027 Japan

Tel: +81 6-7176-3911 Fax: +81 6-7176-3912 http://www.fisinc.co.jp